Prop HHH Facilities Program Completed Projects

	Facilities Project Name	Organization	CD	HHH Project Award	Total Project Cost	Project Type	Construction Start Date Approved in PEP	Construction Start Date	Construction Completion Date
201	7-18 Project Expenditure P	lan							
1	South Campus	LA Family Housing	6	\$1,302,500	\$4,802,500	Center	10/1/2017	6/30/2018	9/24/2019
2	88th and Vermont Youth and Community Center	Community Build	8	\$3,245,154	\$3,792,365	Center	12/1/2017	4/2/2018	3/18/2020
3	Joshua House Health Center	Los Angeles Christian Health Centers	14	\$3,700,000	\$23,238,840	Clinic	10/1/2017	4/18/2018	12/24/2020
201	8-19 Project Expenditure P	lan							
4	La Posada	New Economics for Women	1	\$2,974,841	\$2,974,841	Transitional Housing	9/1/2018	6/1/2019	9/30/2020
5	Primary Care Wellness Project	St. John's Well Child and Family Center	9	\$3,500,000	\$3,500,000	Clinic	8/1/2018	3/16/2020	4/27/2021
6	Village Renovation	The People Concern	14	\$1,367,150	\$1,367,150	Transitional Housing	9/1/2018	11/12/2019	3/13/2020
7	The Midnight Mission Center	Midnight Mission	14	\$3,100,000	\$3,100,000	Shelter	10/1/2018	7/7/2020	3/23/2021
City	Sponsored Sites								
8	Sherman Way Navigation Center	City of Los Angeles	2	\$6,520,914	\$6,520,914	Center	1/1/2019	4/26/2019	3/23/2020
9	Women's Bridge Housing	City of Los Angeles	4	\$3,498,698	\$3,498,698	Shelter	10/1/2018	11/1/2018	7/31/2019
10	Navig8	City of Los Angeles	8	\$8,984,260	\$8,984,260	Center	10/1/2017	11/5/2018	12/21/2020
11	Navigation Center at San Pedro Harbor Police Station	City of Los Angeles	15	\$5,315,500	\$5,315,500	Center	2/1/2019	2/1/2019	6/17/2020

Prop HHH Facilities Program Projects in Process

	Facilities Project Name	Organization	CD	HHH Project Award	Total Project Cost	Project Type	Construction Start Date Approved in PEP	Construction Start Date (Updated)	Estimated Construction Completion Date
201	8-19 Project Expenditure F	Plan							
1	St. Barnabas Senior Center of Los Angeles	St. Barnabas Senior Center	1	\$276,955	\$276,955	Center	1/1/2019	9/1/2020	6/30/2021
2	H2 Seismic Retrofit & ADA Accessibility Project	Haven Hills	3	\$599,824	\$623,824	DV Shelter	9/1/2018	11/13/2019	12/2021
3	Service Center Minor Rehabilitation Project	Haven Hills	3	\$100,000	\$100,000	DV Shelter	3/1/2019	4/1/2021	8/2021
4	Crisis Shelter ADA Accessibility Compliance Project	Haven Hills	3	\$278,338	\$278,338	DV Shelter	7/1/2018	6/1/2021	12/2021
5	The Good Seed	Good Seed Community Development Corp.	8	\$172,500	\$172,500	Shelter	10/1/2018	10/1/2019	7/30/2021
6	Ruth's Place	CRCD	9	\$3,500,000	\$3,500,000	Shelter	10/1/2018	5/17/2021	11/22/2021
7	Wraparound Recuperative Care Center	VOALA	9	\$1,742,200	\$2,344,380	Shelter	8/1/2018	2/23/2021	8/12/2021
8	Fannie Lou Hamer Emergency Shelter	Jenessee Center	10	\$750,800	\$750,800	DV Shelter	1/1/2019	11/15/2019	6/30/2021
9	Veteran Opportunity Center	New Directions, Inc.	11	\$826,980	\$926,980	Transitional Housing	10/1/2018	TBD	TBD
10	PATH's Interim Facility	PATH	13	\$1,945,468	\$1,945,468	Transitional Housing	9/1/2018	8/24/2020	5/31/2021
11	Kosumosu Transitional Facility	LTSC	14	\$943,191	\$2,914,471	DV Shelter	9/1/2018	1/4/2021	6/30/2021
12	Viki's House	Los Angeles House of Ruth	14	\$1,219,185	\$1,432,675	DV Shelter	8/1/2018	10/1/2020	12/1/2021
13	Homeless and Housing Access Center	Watts Labor Action Committee	15	\$1,839,666	\$2,057,781	Center	3/1/2019	10/15/2020	3/31/2022



Update on HHH Projects Under Construction Friday, May 21, 2021

14.4

(as of 5 - 6 - 21)

Item 5	



_					Total	~~		, 			Construction			Ect Boody	
#	PSH Project Name	CD	PEP	HHH Project Award	Total Development Cost Approved in PEP	Updated Total Development Cost	TDC Per Unit	HHH Per Unit	Total Units	Total PSH Units	Construction Start Date Approved in PEP	Updated Constr. Start Date	NTP Issued	Est. Ready for Occupancy Date	Percent Complete
1	88th & Vermont	8	2017-18	\$9,680,000	\$36,285,371	\$34,611,163	\$558,245	\$161,333	62	46	3/1/2018	4/2/2018	4/2/2018	12/31/2019 (Actual)	100%
2	Aria Apartments (fka Cambria Apts)	1	2018-19	\$12,000,000	\$26,387,793	\$28,478,153	\$499,617	\$214,286	57	56	12/8/2018	2/7/2019	2/7/2019	10/9/2020 (Actual)	100%
3	Casa del Sol	6	2017-18	\$8,065,143	\$19,655,785	\$21,925,607	\$498,309	\$187,561	44	43	8/23/2018	9/27/2018	9/27/2018	4/30/2020 (Actual)	100%
4	Residences on Main	9	2018-19	\$10,780,000	\$24,588,641	\$30,179,651	\$603,593	\$220,000	50	49	12/8/2018	4/30/2019	4/30/2019	11/17/2020 (Actual)	100%
5	FLOR 401 Lofts	14	2017-18	\$11,980,000	\$39,369,988	\$55,658,910	\$562,211	\$122,245	99	49	10/25/2018	12/7/2018	12/7/2018	9/30/2020 (Actual)	100%
6	RISE Apartments	9	2017-18	\$9,500,000	\$21,038,903	\$32,489,520	\$569 <i>,</i> 992	\$169,643	57	56	6/8/2018	12/7/2018	12/7/2018	4/21/2021 (Actual)	100%
	Metamorphosis on Foothill	7	2018-19	\$10,340,000	\$23,725,808	\$25,180,788	\$524,600	\$220,000	48	47	12/30/2018	4/4/2019	4/4/2019	3/25/2021 (Actual)	99%
8	Western Avenue Apartments	8	2018-19	\$4,660,033	\$12,003,942	\$11,440,379	\$346,678	\$145,626	33	32	5/8/2018	5/2/2019	5/2/2019	4/16/2021 (Actual)	99%
9	The Pointe on Vermont	8	2017-18	\$7,900,000	\$21,236,930	\$24,829,321	\$496,586	\$161,224	50	25	10/25/2018	7/31/2019	7/31/2019	3/9/2021 (Actual)	99%
10	PATH Metro Villas Phase 2	13	2017-18	\$3,513,721	\$53,717,019	\$56,064,860	\$459,548	\$29,281	122	90	11/1/2017	12/20/2017	12/20/2017	5/29/2020 (Actual)	98%

(as of 5 - 6 - 21)



#	PSH Project Name	CD	PEP	HHH Project Award	Total Development Cost Approved in PEP	Updated Total Development Cost	TDC Per Unit	HHH Per Unit	Total Units	Total PSH Units	Construction Start Date Approved in PEP	Updated Constr. Start Date	NTP Issued	Est. Ready for Occupancy Date	Percent Complete
11	Gramercy Place Apartments	10	2018-19	\$9,920,000	\$36,315,577	\$42,696,840	\$667,138	\$160,000	64	31	12/8/2018	5/16/2019	5/16/2019	5/14/2021	98%
12	McCadden Plaza Youth Housing	4	2017-18	\$5,018,298	\$10,036,596	\$13,486,552	\$518,714	\$200,732	26	25	5/6/2018	11/27/2018	11/27/2018	3/25/2021 (Actual)	97%
13	649 LOFTS (aka Six Four Nine Lofts)	14	2017-18	\$5,500,000	\$26,478,534	\$28,407,343	\$516,497	\$101,852	55	28	2/15/2018	4/18/2018	4/18/2018	12/24/2020 (Actual)	96%
14	SP7 Apartments	14	2017-18	\$12,000,000	\$35,035,594	\$50,612,532	\$506,125	\$121,212	100	55	6/28/2018	10/3/2018	10/3/2018	5/19/2021	92%
15	Casa de Rosas Campus	9	2018-19	\$7,920,000	\$18,938,064	\$19,825,000	\$535,811	\$220,000	37	36	7/8/2018	5/2/2019	5/2/2019	4/23/2021 (Actual)	89%
16	McCadden Campus Senior (aka McCadden Plaza Senior)	4	2018-19	\$5,500,000	\$44,053,286	\$50,639,484	\$516,729	\$56,701	98	25	1/1/2019	2/13/2019	2/13/2019	5/20/2021	85%
17	Emerson Apartments (fka Melrose Apartments)	13	2018-19	\$8,360,000	\$22,816,848	\$24,730,156	\$634,107	\$220,000	39	38	4/1/2019	11/20/2019	11/20/2019	7/30/2021	79%
18	West Third Apartments	1	2018-19	\$10,291,998	\$42,772,025	\$42,389,586	\$309,413	\$75,676	137	136	5/8/2018	3/2/2020	3/2/2020	9/30/2021	75%
19	Hartford Villa Apartments	1	2018-19	\$12,000,000	\$43,159,535	\$47,321,571	\$468,530	\$120,000	101	100	9/8/2018	1/24/2019	1/24/2019	7/27/2021	75%

(as of 5 - 6 - 21)



_															
#	PSH Project Name	CD	PEP	HHH Project Award	Total Development Cost Approved in PEP	Updated Total Development Cost	TDC Per Unit	HHH Per Unit	Total Units	Total PSH Units	Construction Start Date Approved in PEP	Updated Constr. Start Date	NTP Issued	Est. Ready for Occupancy Date	Percent Complete
20	Broadway Apartments	9	2018-19	\$4,443,480	\$9,841,430	\$14,336,693	\$409,620	\$130,691	35	34	8/30/2018	3/2/2020	3/2/2020	6/30/2021	72%
21	Rosa De Castilla Apartments	14	2018-19	\$12,000,000	\$44,056,994	\$49,065,112	\$577,237	\$144,578	85	63	1/15/2019	6/3/2019	6/3/2019	6/30/2021	65%
22	Missouri Place Apartments (fka Missouri & Bundy)	11	2018-19	\$11,520,000	\$33,621,721	\$44,465,405	\$600,884	\$157,808	74	44	12/8/2018	11/4/2019	11/4/2019	6/30/2021	65%
23	Summit View Apartments	7	2018-19	\$10,560,000	\$24,434,827	\$36,229,452	\$739,377	\$220,000	49	48	12/8/2018	1/22/2020	1/22/2020	1/23/2022	64%
24	The Dahlia (fka South Main Street Apartments)	15	2019-20	\$12,000,000	\$29,767,145	\$28,281,657	\$505,030	\$218,182	56	55	4/1/2020	6/8/2020	6/8/2020	6/1/2022	64%
25	Florence Towne (fka 410 E. Florence Avenue)	9	2018-19	\$7,000,000	\$12,108,412	\$15,804,956	\$309,901	\$140,000	51	50	4/1/2019	3/31/2020	3/31/2020	3/22/2022	57%
26	Rose Apartments	11	2019-20	\$6,888,468	\$18,220,401	\$22,204,142	\$634,404	\$202,602	35	34	2/15/2020	5/8/2020	5/8/2020	8/30/2022	49%
27	Cadence (fka 11408 S. Central)	15	2020-21	\$10,112,000	\$36,069,779	\$34,474,725	\$538,668	\$160,508	64	63	12/10/2021	5/15/2020	5/15/2020	11/15/2021	47%
28	Washington View Apartments	1	2019-20	\$12,000,000	\$36,145,454	\$49,922,334	\$409,199	\$99,174	122	91	1/31/2020	7/10/2020	7/10/2020	7/1/2022	45%

(as of 5 - 6 - 21)



#	PSH Project Name	CD	PEP	HHH Project Award	Total Development Cost Approved in PEP	Updated Total Development Cost	TDC Per Unit	HHH Per Unit	Total Units	Total PSH Units	Construction Start Date Approved in PEP	Updated Constr. Start Date	NTP Issued	Est. Ready for Occupancy Date	Percent Complete
29	Watts Works	15	2019-20	\$2,400,000	\$9,440,000	\$9,403,369	\$376,135	\$100,000	25	24	6/1/2019	8/26/2020	8/26/2020	6/25/2021	35%
30	Building 205	11	2018-19	\$11,622,000	\$37,994,432	\$42,824,387	\$629,770	\$173,463	68	67	5/8/2018	8/28/2020	8/28/2020	12/15/2021	30%
31	Building 208	11	2018-19	\$11,660,000	\$35,355,102	\$38,444,859	\$711,942	\$220,000	54	53	5/8/2018	8/28/2020	8/28/2020	12/15/2021	30%
32	Colorado East	14	2019-20	\$8,800,000	\$22,149,944	\$27,683,827	\$675,215	\$220,000	41	20	8/1/2019	9/14/2020	9/14/2020	12/15/2022	26%
33	Vermont Corridor Apartments (fka 433 Vermont Apts)	10	2018-19	\$7,200,000	\$48,889,129	\$51,352,600	\$713,231	\$101,408	72	36	3/8/2018	7/2/2019	7/2/2019	5/20/2021	25%
34	PATH Villas Montclair/Grame rcy(New-Site 1 of 2)	10	2018-19	\$9,900,000	\$26,002,599	\$30,752,853	\$668,540	\$220,000	46	45	5/8/2018	2/4/2020	2/4/2020	9/30/2021	65%
35	Firmin Court	1	2018-19	\$11,700,000	\$30,056,520	\$42,824,848	\$669,138	\$185,714	64	45	11/8/2018	7/13/2020	7/13/2020	5/27/2022	20%
36	Isla de Los Angeles	8	2018-19	\$11,660,000	\$21,761,570	\$34,827,111	\$644,947	\$220,000	54	53	12/8/2018	5/15/2020	5/15/2020	4/20/2022	18%
37	Chesterfield (fka 4719 Normandie)	8	2020-21	\$7,484,199	\$26,239,440	\$28,502,317	\$662,845	\$178,195	43	42	11/16/2020	11/30/2020	11/30/2020	4/29/2022	18%
38	Ingraham Villa Apartments	1	2019-20	\$12,000,000	\$52,472,377	\$61,320,540	\$506,781	\$100,000	121	90	5/1/2020	9/22/2020	9/22/2020	9/30/2022	17%

HDB - 5/7/2021

7

(as of 5-6-21)



						1000									
#	PSH Project Name	CD	PEP	HHH Project Award	Total Development Cost Approved in PEP	Updated Total Development Cost	TDC Per Unit	HHH Per Unit	Total Units	Total PSH Units	Construction Start Date Approved in PEP	Updated Constr. Start Date	NTP Issued	Est. Ready for Occupancy Date	Percent Complete
39	Berendo Sage	1	2019-20	\$6,620,000	\$24,813,981	\$26,894,948	\$640,356	\$161,463	42	21	2/3/2020	10/16/2020	10/16/2020	10/4/2022	16%
40	Hope on Broadway	9	2020-21	\$6,720,000	\$21,837,335	\$25,307,973	\$516,489	\$140,000	49	48	11/16/2020	3/4/2021	3/4/2021	8/1/2022	15%
41	HiFi Collective (fka Temple View)	13	2019-20	\$12,760,000	\$28,920,289	\$35,780,258	\$559,067	\$202,540	64	58	2/15/2020	7/7/2020	7/7/2020	2/9/2022	13%
42	Amani Apartments (fka PICO)	10	2020-21	\$11,410,000	\$32,479,768	\$35,402,743	\$655,606	\$215,283	54	53	4/30/2021	11/24/2020	11/24/2020	12/5/2022	13%
43	Reseda Theater Senior Housing (fka Canby Woods West)	3	2019-20	\$4,060,000	\$11,682,549	\$18,344,130	\$705,543	\$162,400	26	13	2/15/2020	11/30/2020	11/30/2020	5/27/2022	13%
44	Adams Terrace	10	2018-19	\$12,000,000	\$42,363,034	\$60,336,941	\$701,592	\$142,857	86	43	12/8/2018	12/9/2020	12/9/2020	12/9/2022	11%
45	VA Building 207	11	2020-21	\$8,260,000	\$33,353,105	\$33,621,269	\$560,354	\$140,000	60	59	11/15/2020	11/30/2020	11/30/2020	11/30/2022	10%
46	Marcella Gardens (fka 68th & Main St.)	9	2018-19	\$12,000,000	\$25,852,727	\$32,614,268	\$543,571	\$203,390	60	59	12/8/2018	1/6/2021	1/6/2021	5/18/2022	9%
4/	Hope on Hyde Park	8	2020-21	\$9,280,000	\$40,057,844	\$45,829,039	\$467,643	\$95,670	98	97	11/16/2020	4/7/2021	4/7/2021	8/15/2022	9%
48	Silva Crossing (fka Link at Sylmar)	7	2020-21	\$9,100,000	\$30,318,945	\$30,533,533	\$545,242	\$165,455	56	55	11/16/2020	12/1/2020	12/1/2020	4/5/2022	7%

8

(as of 5-6-21)




#	PSH Project Name	CD	PEP	HHH Project Award	Total Development Cost Approved in PEP	Updated Total Development Cost	TDC Per Unit	HHH Per Unit	Total Units	Total PSH Units	Construction Start Date Approved in PEP	Updated Constr. Start Date	NTP Issued	Est. Ready for Occupancy Date	Percent Complete
	Ruth Teague Homes (fka 67th & Main)	9	2019-20	\$7,180,000	\$29,439,693	\$37,852,556	\$727,934	\$140,784	52	26	12/1/2019	1/13/2021	1/13/2021	7/8/2022	6%
50	Bell Creek Apartments	3	2020-21	\$6,226,546	\$49,726,211	\$49,851,797	\$623,147	\$78,817	80	41	11/16/2020	11/23/2020	11/23/2020	11/30/2022	5%
51	Sun Commons	2	2019-20	\$10,369,212	\$57,171,909	\$61,442,748	\$596,532	\$102,665	103	51	2/24/2020	2/5/2021	2/5/2021	6/21/2022	0%
52	PATH Villas Hollywood	13	2018-19	\$12,320,000	\$33,769,951	\$34,315,990	\$571,933	\$208,814	60	59	6/19/2019	3/25/2021	3/25/2021	9/22/2022	0%
53	Talisa (fka 9502 Van Nuys Blvd)	6	2019-20	\$8,780,043	\$29,458,224	\$34,230,259	\$698,577	\$182,918	49	48	4/1/2020	4/27/2021	4/27/2021	10/7/2022	0%
54	Serenity (fka 923- 937 Kenmore Ave)	10	2019-20	\$10,562,521	\$37,551,673	\$47,077,567	\$627,701	\$142,737	75	74	3/15/2020	4/27/2021	4/27/2021	10/7/2022	0%
55	Depot at Hyde Park	8	2018-19	\$6,840,000	\$23,256,685	\$30,478,454	\$708,801	\$162,857	43	33	1/1/2019	4/29/2021	4/29/2021	9/23/2022	0%
56	Mariposa Lily	1	2019-20	\$4,584,828	\$24,643,963	\$25,525,202	\$622,566	\$114,621	41	20	6/1/2020	4/19/2021	4/19/2021	4/14/2023	0%
57	West Terrace (fka Silver Star II)	8	2020-21	\$5,710,309	\$34,757,507	\$32,189,472	\$502,961	\$90,640	64	56	2/22/2021	4/5/2021	4/5/2021	10/7/2022	0%
	TOTAL			\$510,662,799	\$1,723,698,908	\$2,001,317,750	\$555,922	\$141,851	3,600	2,838					

9



88th & Vermont - 100% Complete (Photo as of 6 - 11 - 2020)



Located at 8707-27 S. Menlo. Building 1 residential. View from Menlo & 88th.




88th & Vermont – 100% Complete (Photo as of 6 - 11 - 2020)



Located at 8707-27 S. Vermont. View of Building 2 and facilities from 88th & Vermont.




Aria Apartments – 100% Complete (Photo as of 3-10-2021)



Located at 1532-38 Cambria St. View from across the street of the site.




Casa del Sol- 100% Complete (Photo as of 3-10-2021)



Located at 10966 Ratner St. View from across street of the site.



Residences on Main – 100% Complete (Photo as of 3-10-2021)



View from across the street on Main & 68th St.



Flor 401 Lofts - 100% Complete (Photo as of 5-7-2021)



Located at 401E. 7th St. View from across the street at 401E. 7th St.



RISE Apartments - 100% Complete (Photo as of 3-10-2021)



View from across the street of the site.



Metamorphosis on Foothill - 99% Complete (Photo as of 5-7-2021)



View of the buildings from the front of the site at 13574 Foothill Blvd.




Western Avenue Apartments – 99% Complete (Photo as of 5-7-2021)



View from across the site at 5501 S. Western Ave.



The Pointe on Vermont - 99% Complete (Photo as of 5-7-2021)



View from across the street at 7600 S. Vermont.




PATH Metro Villas II – 98% Complete (Photo as of 3-10-2021)



View of the site from the corner of Beverly Blvd & Madison Ave.



Gramercy Place Apartments – 98% Complete (Photo as of 5-7-2021)



Street view from the corner of Washington & Gramercy.



McCadden Plaza Youth Housing - 97% Complete (Photo as of 5-7-2021)



Located at 1119 N. McCadden Pl. View from the front of the site.



649 Lofts - 96% Complete (Photo as of 5-7-2021)




Located at 649 S. Wall St. View from across the street of 7th St. & Wall St.






SP7 Apartments - 92% Complete (Photo as of 5-7-2021)



Located at 519 E. 7th St. View from across the intersection on 7th & San Pedro St.



Casa de Rosas – 89% Complete (Photo as of 5-7-2021)



View from across the street on Adams St. & Hoover.




McCadden Campus Senior - 85% Complete (Photo as of 5-7-2021)



Located at 1127 N. Las Palmas St. View from the front of the site on Las Palmas St.




Emerson Apartments - 79% Complete (Photo as of 5-7-2021)



View from across the street at 4760 Melrose Ave.




West Third Apartments – 75% Complete (Photo as of 5-7-2021)



View from across the street at 1906 W 3rd St.




Hartford Villa Apartments – 75% Complete (Photo as of 5-7-2021)



View from across the street at 445 S. Hartford Ave.




Broadway Apartments – 72% Complete (Photo as of 5-7-2021)



View from across the street at 301 W. 49th St.



Rosa de Castilla – 65% Complete (Photo as of 5-7-2021)



View from across the street from the site at 4208 E. Huntington Dr. South.



Missouri Place Apartments – 65% Complete (Photo as of 5-7-2021)



View from the corner of Missouri St. & Bundy.




Summit View Apartments - 64% Complete (Photo as of 5-7-2021)



View from across the street at 11681 Foothill Blvd.



The Dahlia – 64% Complete (Photo as of 5-7-2021)



View from across the street at 12003 S. Main St.



Florence Towne - 57% Complete (Photo as of 5-7-2021)



View from across the street at Florence Ave & Towne St.



Rose Apartments – 49% Complete (Photo as of 5-7-2021)



View from across the street at 720 E. Rose Ave.




Cadence – 47% Complete (Photo as of 5-7-2021)



View from intersection at 114th & Central Ave.



Washington View Apartments – 45% Complete (Photo as of 5-7-2021)



View from inside the fence at 720 W. Washington Blvd.



Watts Works – 35% Complete (Photo as of 5-7-2021)



View from inside the fence at 9500 S. Compton Ave.



Building 205 – 30% Complete (Photo as of 5-7-2021)



View from the courtyard of Building 205 and Building 207 at 11301 Wilshire Blvd.



Building 208 – 30% Complete (Photo as of 5-7-2021)



View from the courtyard of Building 205 and Building 207 at 11301 Wilshire Blvd.




Colorado East - 26% Complete (Photo as of 5-7-2021)



View from across the street at 1332 Colorado Blvd.




Vermont Corridor – 25% Complete (Photo as of 5-7-2021)



View from across the street at 433 S. Vermont.



PATH Villas Montclair Gramercy – 65% Complete (Photo as of 5-7-2021)



View from across the street at 4220 Montclair St.



Firmin Court – 20% Complete (Photo as of 5-7-2021)



View from inside the fence at 418 Firm in St.



Isla de Los Angeles – 18% Complete (Photo as of 5-7-2021)



View from inside the fence at 238 W. Imperial Hwy.




Chesterfield – 18% Complete (Photo as of 5-7-2021)



View from across the street at 4723 S. Normandie Ave.




Ingraham Villa Apartments – 17% Complete (Photo as of 5-7-2021)



View from across the street at 1218 Ingraham St.




Berendo Sage - 16% Complete (Photo as of 5-7-2021)



View from across the street at 1210 S. Berendo St.



HiFi Collective – 13% Complete (Photo as of 5-7-2021)



View from inside the fence and on top of shoring at 3200 W. Temple.



Amani Apartments – 13% Complete (Photo as of 5-7-2021)



View from inside the fence at 4200 W. Pico Blvd.



Adams Terrace – 11% Complete (Photo as of 5-7-2021)



View from inside the fence at 4314 Adams Blvd.



Marcella Gardens - 9% Complete (Photo as of 5-7-2021)



View from inside the fence at 6714 S. Main St.




Silva Crossing - 7% Complete (Photo as of 5-7-2021)



View from across the street at 12667 San Fernando Rd.



Ruth Teague Homes – 6% Complete (Photo as of 5-7-2021)



View from the intersection at 6700-10 S. Main St.



Bell Creek Apts - 5% Complete (Photo as of 5-7-2021)



View from the intersection at 6952 N. Owensmouth Ave.



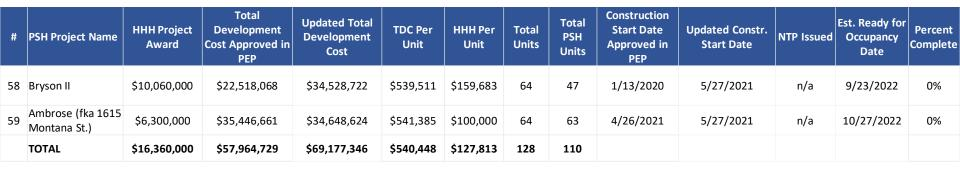
Sun Commons – 0% Complete (Photo as of 3-10-2021)



View from inside the fence at 6329 – 55 N. Clybourn Ave.

Projects with Closed Loan Pending Construction (as of 5 - 6 - 21)

58



Item 5



HHH Progress Updates (as of 5 - 6 - 21)

Projects in the PEP (77 Projects)

- 59 projects have closed.
 - o 13 are ready to occupy.
 - 0 44 are in construction.
 - 2 are waiting to begin construction.
- 18 projects are in Predevelopment marching towards Closing.
 - o 12 are targeted to close in the next 4 months.

Projects in not in PEP (34 Projects)

• 34 projects are in Predevelopment marching towards Closing.

In Sum (111Projects)

- 59 projects have closed
- 52 projects are in Predevelopment marching towards Closing.

59



THANK YOU!